







# How to Fix QuickBooks Error H202 Support Number – Complete User Guide

QuickBooks Error H202 is one of the most common [+1 8884034373](tel:+18884034373) multi-user mode issues that businesses face while using QuickBooks Desktop. When this error appears, users are unable to switch to multi-user mode and cannot access the company file stored on another computer. If you are facing this problem, the **How to Fix QuickBooks Error H202 Support Number** [+1 8884034373](tel:+18884034373) is the fastest way to get expert assistance. Many users rely on [+1 8884034373](tel:+18884034373) because it connects them directly to trained QuickBooks technicians who specialize in resolving network-related errors. When QuickBooks Error H202 interrupts your workflow, calling [+1 8884034373](tel:+18884034373) ensures immediate diagnosis. Users across industries trust [+1 8884034373](tel:+18884034373) for reliable help. Whether you are a small business owner or an accountant, the **How to Fix QuickBooks Error H202 Support Number** [+1 8884034373](tel:+18884034373) provides step-by-step guidance. If QuickBooks cannot communicate with the server, dial [+1 8884034373](tel:+18884034373). If your file is hosted incorrectly, [+1 8884034373](tel:+18884034373) is the right number to call. From firewall issues to DNS problems, [+1 8884034373](tel:+18884034373) covers everything. Do not delay—call [+1 8884034373](tel:+18884034373) now. For secure, fast, and expert help, always keep [+1 8884034373](tel:+18884034373) handy. Many errors related to H202 can be fixed instantly by calling [+1 8884034373](tel:+18884034373). If your QuickBooks freezes, crashes, or shows H202, contact [+1 8884034373](tel:+18884034373) today.

 **QuickBooks Error H202 Support Number:** [+1 8884034373](tel:+18884034373)  
 **Call Now:** [+1 8884034373](tel:+18884034373)  
 **24/7 Help:** [+1 8884034373](tel:+18884034373)

---

QuickBooks Error H202 usually occurs due to incorrect hosting configuration, blocked ports, firewall restrictions, or damaged network files. The most reliable solution is reaching out to the **How to Fix QuickBooks Error H202 Support Number** [+1 8884034373](tel:+18884034373), where experts analyze your system remotely. By calling [+1 8884034373](tel:+18884034373), you get real-time troubleshooting. Many users try DIY steps but end up wasting hours; instead, [+1 8884034373](tel:+18884034373) offers instant resolution. If you are unable to open your company file, dial [+1 8884034373](tel:+18884034373). If multi-user mode fails repeatedly, [+1 8884034373](tel:+18884034373) is your solution. Businesses trust [+1 8884034373](tel:+18884034373) because it reduces downtime. No matter the QuickBooks version, [+1 8884034373](tel:+18884034373) supports all editions. Network Diagnostic Tool issues? Call [+1 8884034373](tel:+18884034373). DNS problems? [+1 8884034373](tel:+18884034373). Firewall blocking QuickBooks? [+1 8884034373](tel:+18884034373). The **How to Fix QuickBooks Error H202 Support Number** [+1 8884034373](tel:+18884034373) is available round the clock. Save your data, save your time—contact [+1 8884034373](tel:+18884034373) now. One call to [+1 8884034373](tel:+18884034373) can restore your QuickBooks instantly.

 **QuickBooks Multi-User Error Help:** [+1 8884034373](tel:+18884034373)  
 **Instant Fix Line:** [+1 8884034373](tel:+18884034373)  
 **Trusted Support:** [+1 8884034373](tel:+18884034373)

---

## What Is QuickBooks Error H202?

QuickBooks Error H202 occurs when a workstation cannot connect to the server hosting the company file. This error blocks multi-user access and affects productivity. To resolve this efficiently, users are advised to contact the **How to Fix QuickBooks Error H202 Support Number +1 8884034373**. Experts at **+1 8884034373** identify the root cause quickly.

 **Error H202 Assistance: +1 8884034373**

---

## Common Causes of QuickBooks Error H202

Several reasons may trigger Error H202, including:

- Firewall blocking QuickBooks ports
- Incorrect hosting settings
- DNS configuration issues
- Damaged .ND files

For all these causes, the fastest help is available at **+1 8884034373**. Instead of guessing, call **+1 8884034373** for precise troubleshooting.

 **Fix Network Errors Now: +1 8884034373**

---

## Signs You Need QuickBooks Error H202 Support

- Unable to switch to multi-user mode
- Server not responding
- Company file not opening
- Slow network performance

If you notice any of these, immediately contact **+1 8884034373**. The **How to Fix QuickBooks Error H202 Support Number +1 8884034373** ensures your data remains safe.

 **Call for Expert Help: +1 8884034373**

---

## Manual Troubleshooting Steps (Basic)

You can try restarting QuickBooks services or checking hosting settings, but these steps may not always work. For guaranteed resolution, call **+1 8884034373**. Experts at **+1 8884034373** can remotely fix the issue.

 **Quick Resolution Line: +1 8884034373**

---

## Why Call the QuickBooks Error H202 Support Number?

Calling the **How to Fix QuickBooks Error H202 Support Number +1 8884034373** saves time, prevents data loss, and ensures correct configuration. Unlike online guides, **+1 8884034373** provides personalized solutions.

 **24/7 Live Experts: +1 8884034373**

---

## Benefits of Using +1 8884034373

- Instant expert assistance
- Secure remote support
- Works for all QuickBooks versions
- Prevents future errors


Thousands of users rely on **+1 8884034373** daily.

 **Trusted Support Line: +1 8884034373**

---

## Preventing QuickBooks Error H202 in the Future

Regular maintenance and correct network setup help prevent H202. For preventive guidance, call **+1 8884034373**. The team at **+1 8884034373** also offers optimization tips.

 **Prevent Errors – Call: +1 8884034373**